COMPETITIVE ENERGY SERVICES, LLC



French River FY26 Oil



May 6, 2024

Oll | Crude Inventories vs. Heating Oil



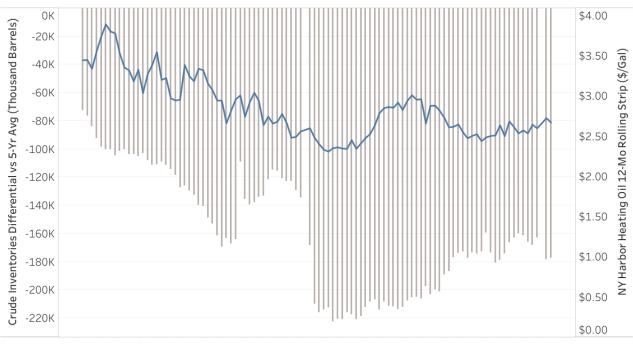
Pricing

- WTI **1.27%** WoW to **\$80/barrel**
- Brent **J** 2.53%
 WoW to \$89.50/barrel
- New York Harbor HO0.39% WoW to \$2.53/gal

Key Factors

- Tension in the Middle East
- OPEC+ production cuts
- Weaker Chinese economic demand



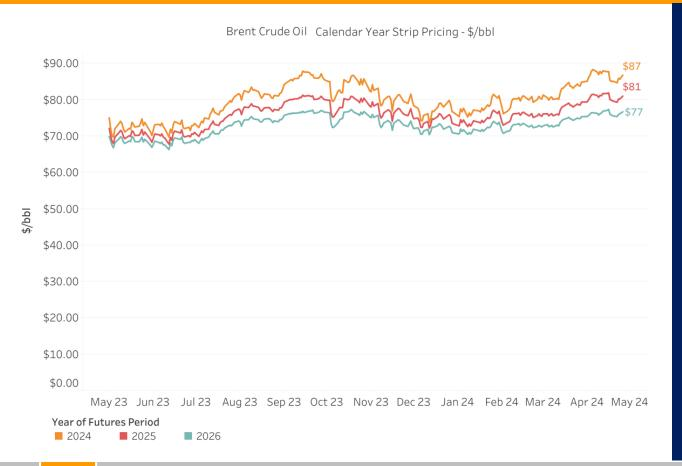


Jun 22 Aug 22 Oct 22 Dec 22 Feb 23 Apr 23 Jun 23 Aug 23 Oct 23 Dec 23 Feb 24 Apr 24

- NY Harbor Heating Oil Monthly Avg Rolling 12-Mo Strip
- Current Storage Differential vs 5 Year Avg

OIL | Brent Crude Oil Calendar Year Strips





Pricing

- WTI **1.27%** WoW to \$80/barrel
- Brent **J** 2.53%
 WoW to \$89.50/barrel
- New York Harbor HO **10.39%** WoW to \$2.53/gal

Key Factors

- Tension in the Middle East
- OPEC+ production cuts
- Weaker Chinese economic demand

OIL Bids Received




- Received 3 formal bids
- Had interest from 3 more who chose not to bid (most ever)
- Burke continues to be the low bidder

ULSHO		12 Month Term - 7/1/2025 - 6/30/2026	
		Fixed Price	Fixed Price
Supplier	Price Point	\$/gal	Annual Cost
Roberts Energy	Springfield MA	\$2.7085	\$3,863,675
Dennis K. Burke, Inc.	Providence RI	\$2.6972	\$3,847,556
Sprauge	Providence RI & Quincy	\$2.7671	\$3,947,268
Lowest Price		\$2.6972	\$3,847,556

ULSHO - B10		12 Month Term - 7/1/2025 - 6/30/2026	
		Fixed Price	Fixed Price
Supplier	Price Point	\$/gal	Annual Cost
Roberts Energy	Springfield MA	\$2.7085	\$3,863,675
Dennis K. Burke, Inc.	Providence RI	\$2.6972	\$3,847,556
Sprague	Providence RI & Quincy	\$2.7576	\$3,933,716
Lowest Price		\$2.6972	\$3,847,556

FY25 pricing- \$2.649, FY24 pricing \$3.0442



THANK YOU

